

GST-IFP4M-S GST-IFP4M-S-R Addressable Fire Alarm Control Panel





Features and Benefits

- 242 addressable devices per loop mixing various types of devices, Max. 1452 addresses
- 7-inch Touch Screen 800 x 480
- Support 1-6 loops in Class A style (additional battery box is required for 5/6 loops)
- Wide range power supply
- Wall mount or semi-flush mount with glass door
- Built-in multiple languages, currently supports English, traditional Chinese
- Programing via PC or panel keypad and touch screen
- USB port for system configuration and firmware update
- Password and key-protected nonvolatile memory
- Support USB dongle for securing project database
- History records of 100,000 events
- "Walk test", silent or audible
- PAS (Positive Alarm Sequence) per point
- Report device type mismatch and duplicated loop address
- Optional Redundancy CPU
- Bulit-in BACnet (Authorization code needs to be ordered separately)
- Optional Modbus Card
- Capability of remote downloading site specific data
- Compatibility with System Sensor's Bell (SSM24-6)
- Colors for cabinet: Gray and Red.
- CAN/Fiber Networking, Panel grouping
- 2 Power Limited Class B Notification Appliance Circuits (NAC), total load Max.2.5A/24VDC. The 2nd NAC can be set as AUX.
- 1 Limit to non-monitored input interface
- 5 Form C relay outputs, including Alarm output, Trouble output, Supervisory output and 2 programmable outputs

- Optional mini thermal printer and additional USB printer interface port for external printer
- Built in protocol to voice alarm system, communicate via onboard RS232 port

Compatible Devices

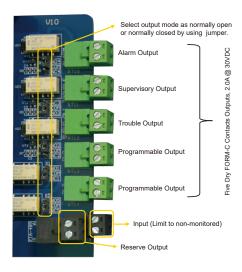
Detectors	I-9102(UL)/I-9103(UL) DI-M9101/DI-M9102/DI-M9103
Manual Call Point	DI-M9204
Modules	I-M9300/I-M9301 DI-M9300/DI-M9301/DI-M9305/ DI-M9319
Sounders & Strobes	DC-M9410 Synchronization Module DC-M9413R/DC-M9413W DC-M9414R/DC-M9414W DC-M9415R/DC-M9415W DC-M9416R/DC-M9416W
Loop Isolators	C-M9503 DC-M9503 DC-M9504
Sounder Base	DI-M9402 DC-M9402

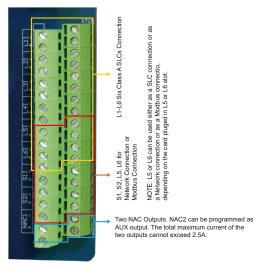
IMPORTANT: This publication is a generic version in which product information is shown for informational purposes only and does not constitute a specific commitment or guarantee. We are constantly pursuing the improvement of product technology to improve product performance, for which we reserve the right to adjust the configuration and technical information of the related products without notice. In addition, the description of system performance in this publication applies only to the usual situation. As a result, there may be a variety of unpredictable special circumstances in the real world, so the realization of the relevant product performance will depend on the professional advice.

https://www.gst.com.cn/en/about.asp



Terminals





Fixed outputs:

Alarm output, Supervisory output, Trouble output 2.0A @ 30VDC, NO/NC can be set

Programmable outputs:

RL2, RL3 2.0A @ 30VDC, NO/NC can be set

EIA-485 port:

Reserved output port, not currently in use

Input port:

Limit to non-monitored input interface

Network ports:

S1 & S2 ports are reserved for network connection. Relative CAN network card(s) is required.

NAC ports:

NAC1 & NAC2 NAC outputs connect Notification Appliances, Class B type.

Rated at 24VDC, total current cannot exceed 2.5A. The NAC2 can be configured as AUX output, providing 24VDC for limited power consumption devices (4k7 EOLR for NAC, 1k EOLR for AUX).

Loop connections:

Panel supports maximum 6 loops, L1 ~ L6 ports link with corresponding slots.

Each loop is Class A type loop connection. Closed ring from LOOP OUT backs to LOOP IN.

Cable Requirement

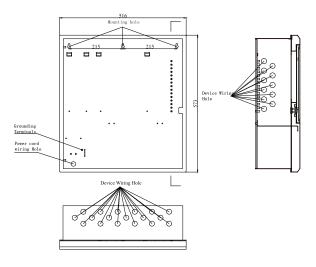
Loop: Minimum 18AWG, ideally 16AWG, 1300 meters Network: Minimum 18AWG, ideally 16AWG, 3000 meters Relay Output: Minimum 18AWG

NAC Outputs: Minimum 18AWG, ideally 16AWG

All cables should be fire rated and follow local codes.

Installation Data

GST-IFP4M-S GST-IFP4M-S-R panel is wall-mount/flush-mount combined. Its appearance and the mounting holes are shown here.



IMPORTANT: This publication is a generic version in which product information is shown for informational purposes only and does not constitute a specific commitment or guarantee. We are constantly pursuing the improvement of product technology to improve product performance, for which we reserve the right to adjust the configuration and technical information of the related products without notice. In addition, the description of system performance in this publication applies only to the usual situation. As a result, there may be a variety of unpredictable special circumstances in the real world, so the realization of the relevant product performance will depend on the professional investigation and analysis and the design plan. Please contact us and we will be happy to provide you with professional advice.



Technical Specification

Primary Supply	120VAC / 60Hz, 220VAC / 50Hz		
Max. Current	3.0A (120VAC) or 1.5A (220VAC)		
Battery	Two 12V / 38Ah sealed lead-acid batteries		
Max. Battery Capacity	Two 12V / 65Ah (additional battery box required)		
Loop Capacity	1 - 6 Loops		
Device Capacity	242 addresses per loop		
Loop Parameter	Voltage: Nominal 24VDC Average current: 130mA Maximum alarm current: 200mA Maximum wiring resistance: 18ohms (each line)		
NAC outputs	2 Notification Appliance Circuits Class B, Power-limited Output Voltage: Nominal 24VDC Max. Current: Totally 2.5A		
Relay Outputs	3 fixed outputs 2 programmable outputs Rated 2A@30VDC		
Input Rating	Maximum current: 1.7mA (short circuit)		
Printer	Thermal, ASCII code printer		
LCD Display	7" TFT touch screen, 800x480		
Network Nodes	Max. 250 panels		
PC Port	LAN/USB interface		
Protection	IP30		
Operating Environment	32-120° F (0-49°C) ≤93% RH, non-condensing		
Dimensions	516mm(W) x 573mm (H) x 182mm (D)		

Image	Product No.	Part Number	Item Name
	20102891	PR-400	Panel Printer
	20102892	PR-400B	Panel Printer
	20102727	NC-400	NAC Card
	20102858	MP-401	CPU Card
	20102729	LC-401	Single Loop Card
	20102730	LC-402	Dual Loop Card
	20102733	P-9956- Modbus	Modbus Card
	20102731	P-9966A	CAN Class A network card
	20102732	P-9983	Fiber-optical Network Card

Order Information

Accessories and Tools

Part No.	10106595 GST-IFP4M-S 10106594 GST-IFP4M-S-R	
Device Name	Addressable Fire Alarm Control Panel	

Certificates and Compliance

- Standards: UL864 10th Edition / NFPA72
- Certifications: UL
- WEEE & RoHS Compliant

IMPORTANT: This publication is a generic version in which product information is shown for informational purposes only and does not constitute a specific commitment or guarantee. We are constantly pursuing the improvement of product technology to improve product performance, for which we reserve the right to adjust the configuration and technical information of the related products without notice. In addition, the description of system performance in this publication applies only to the usual situation. As a result, there may be a variety of unpredictable special circumstances in the real world, so the realization of the relevant product performance will depend on the professional analysis and the design plan. Please contact us and we will be happy to provide you with professional advice.